



Oxnard College

FACILITIES MASTER PLAN 2022

08.09.2022 | BOARD MEETING



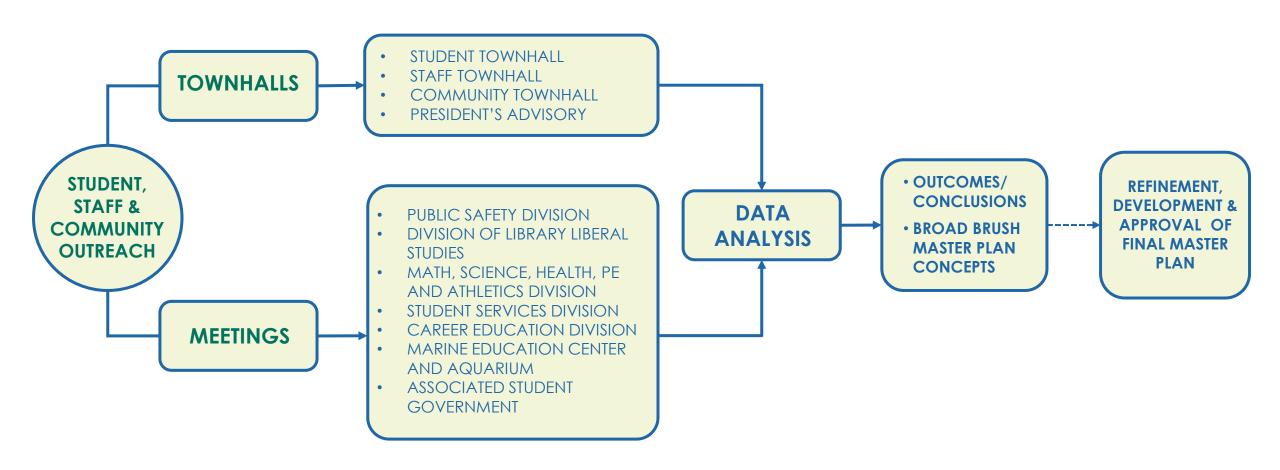
GOALS OF THE FMP PROCESS



Provide the optimal physical setting to support the academic mission of the college

Provide a blueprint for campus development and a resource for decision making

PARTICIPATION



INPUT FROM WIDESPREAD COMMUNITY INPUT



IMPROVE TRANSIT/ ACCESS



ENHANCE ENTRANCES & RE-ALIGN LOOP ROAD



INCREASE STUDENT SOCIALIZATION



ENCOURAGE OUTDOOR CLASSROOMS & BUILD ON EXISTING OPEN SPACE



ENHANCE PEDESTRIAN CIRCULATION



IMPROVE ACCESSIBILITY



ENCOURAGE



SUSTAINABILITY



EXPAND SAFETY



IMPROVE / ENHANCE FACILITIES (BUILDINGS)



IMPROVE TECHNOLOGY



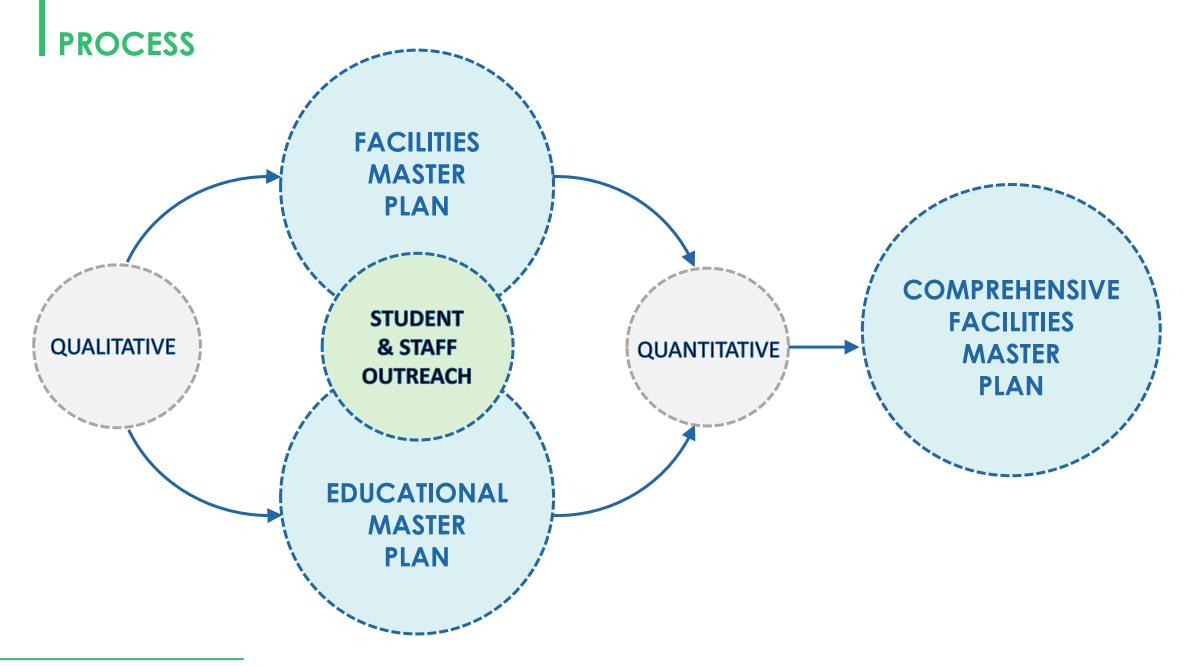
IMPROVE

WAYFINDING

EXPAND FOOD ACCESS

CAP/LOAD RATIOS AND STATE STANDARDS (FUSION)

CAPACITY TO LOAD RATIO		TOTAL ASSIGNABLE SQUARE FEET (ASF)	WEEKLY STUDENT CONTACT HOURS (WSCH)	TOTAL WSCH CAPACITY FROM EXISTING SF	
LECTURE SPACE	159 %	48,141	47,080 OVERBUILT	74,857	
LABORATORY SPACE	78%	53,608	28,248 UNDERBUILT	22,034	
OFFICE SPACE	100%	44,287			



TRANSLATING DATA TO VISION

FUTURE EXPANSION AND OTHER

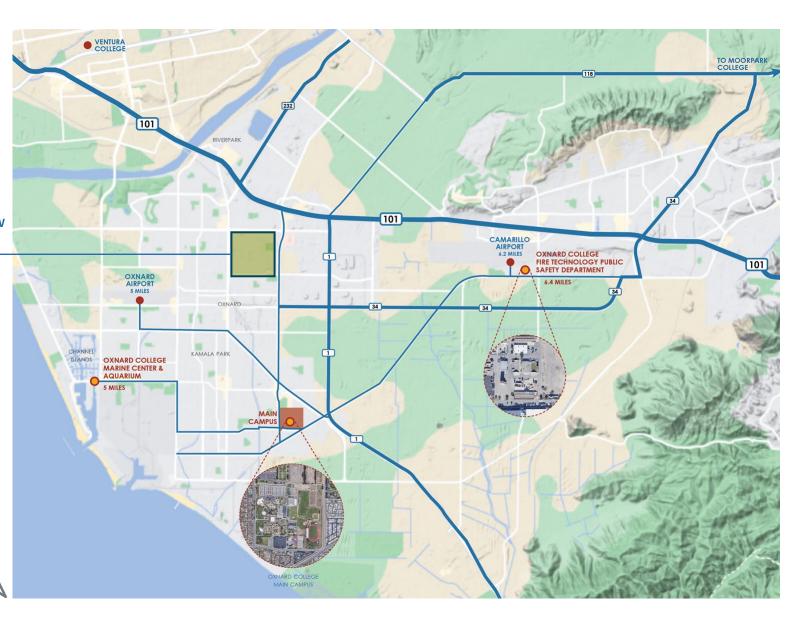
LEARNING SITES

PROJECTS

New Educational Center supporting northern service area

POTENTIAL NEW EDUCATIONAL CENTER

* Distances indicated is from Main campus to each location



TRANSLATING DATA TO VISION MAIN CAMPUS - EXISTING

ADMIN ASG

Admin Annex Administration Associated Student Government

AUTO TECH Automotive Technology

Art + Design A+D **BK STR** Bookstore

Child Development Center Career Education CDC

CTE/ CE CH Condor Hall DH Dental Health Digital Media Center Ground Storage DMC GS Gymnasium GYM

Liberal Arts complex LA

LOT

Parking Lot Learning Resource Center Letters & Sciences complex **LRC** LS

MG

McNish Gallery Maintenance & Operations M&O OE

Occupational Education Complex
Oxnard Middle College High Sc
Performing Arts Building
Physical Education **OMCHS**

PAB PΕ ST. SERV. Student Services

Maintenances & Operations M&O



CW/P+I=IPI

TRANSLATING DATA TO VISION MAIN CAMPUS - PROPOSED

AA ADMIN ASG

CDC-FXP

CH

DH

ΕZ

GS

GYM

DMC

Admin Annexure Administration Associated Student

Government **AUTO TECH** CDC

Automotive Technology Child Development Center Child Development Center

Expansion
Career Education CTE/ CE Condor Hall Dental Health Digital Media Center Enterprise Zone Ground Storage

Gymnasium Parking Lot LOT

Learning Resource Center Letters & Science LRC

LS

M&O OMCHS Maintenance & Operations Oxnard Middle College High Sc

PAB

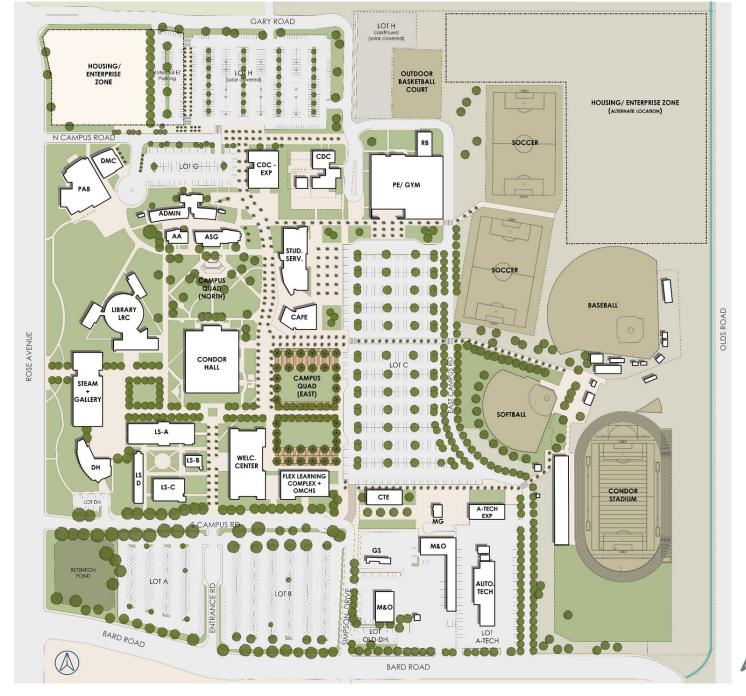
PE STEAM

Performing Arts Building
Physical Education
Science Technology Engineering
Arts & Mathematics

STUD SERV **Student Services**

Maintenances & Operations M&O

WC Welcome Center





TRANSLATING DATA TO VISION MAIN CAMPUS **NEW BUILDINGS**

STEAM + GALLERY

WELCOME CENTER

FLEXIBLE LEARNING COMPLEX + OMCHS

CDC EXPANSION







TRANSLATING DATA TO VISION MAIN CAMPUS RENOVATIONS

LS COMPLEX

ASG

CONDOR HALL

CTE

RAQUET BALL COURTS





TRANSLATING DATA TO VISION MAIN CAMPUS DEFERRED MAINTENANCE

CDC

PREFORMING ARTS BUILDING

PE/GYM

ADMINISTRATION ANEX

M&O

AUTO TECH





TRANSLATING DATA TO VISION MAIN CAMPUS SITE IMPROVEMENTS

LOOP ROAD

BALANCED PARKING & DROP OFFS

CAMPUS QUAD EAST

PEDESTRIAN PROMENADE





TRANSLATING DATA TO VISION PUBLIC SAFETY DEPARTMENT

PROJECTS



• Occupancy in 2022



- Wi-fi
- Exterior lighting
- Shade
- Restrooms



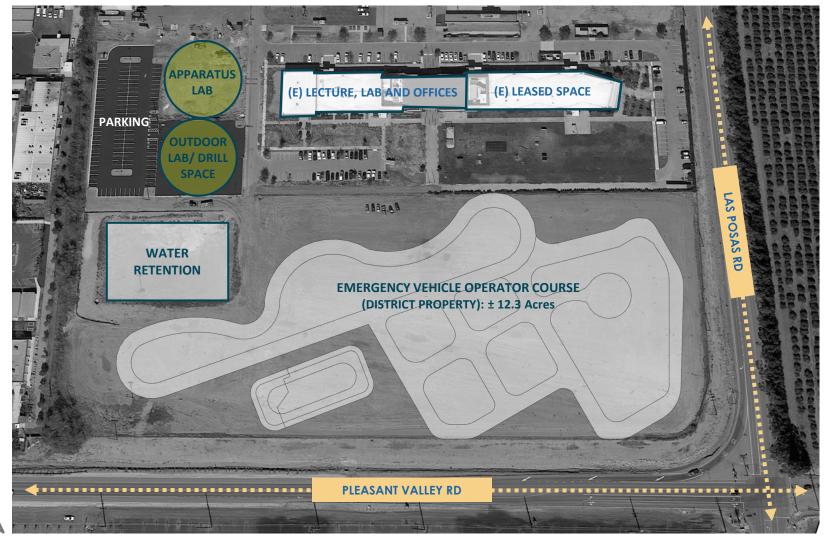
District property



 Signage along Pleasant Valley Rd and Las Posas Road

ADVANTAGES:

No swing space required





TRANSLATING DATA TO VISION MARINE EDUCATION AND AQUARIUM



LECTURES



LAB CLASSES




AQUARIUM



OUTREACH

*If a permanent location cannot be found at the marina, options on the main campus should be explored









TRANSLATING DATA TO VISION IMPLEMENTATION BUDGET

PROJECT	i	TOTAL	PROJECT THAT IS:	
PROJECT	SCOPE	PROJECT COST	State Funded	Local Bond Dollars
Building Projects				
STEAM + Art Gallery	New Construction	\$62,916,876	\$25,166,750.51	\$37,750,125.76
Welcome Center	New Construction	\$32,320,866	0	\$32,320,865.82
Flexible Learning + OMCHS	New Construction	\$14,873,847	0	\$14,873,846.86
CTE Building Repurpose	New Construction	\$2,825,474	0	\$2,825,473.60
Auto Tech Expansion	New Construction	\$7,067,220	0	\$7,067,220.44
CDC Expansion	Repurpose/Renovation	\$12,337,880	0	\$12,337,880.31
ASG Repurpose	Repurpose/Renovation	\$3,067,117	0	\$3,067,116.98
Gym/PE Classroom Repurpose	Repurpose/Renovation	\$2,242,349	0	\$2,242,349.40
LS Secondary Effects	Repurpose/Renovation	\$15,017,048	0	\$15,017,048.00
sub-	total	\$152,668,678		\$127,501,927
Site Improvement Projects				
Quad / EW Promenade		\$9,316,380	0	\$9,316,380.03
Parking Expansion / Perimeter Road		\$24,237,660	0	\$24,237,659.71
Landscape Improvements (Allowance)	!	\$7,472,010	0	\$7,472,010.00
Fire Technology EVOC Course		\$11,955,216	0	\$11,955,216.00
sub	total	\$52,981,266		\$52,981,266
Infrastructure & Site Amenities				
Infrastructure (Allowance)		\$7,283,640	0	\$7,283,640.00
Interim Use Renovations (Allowance)		\$7,472,010	0	\$7,472,010.00
Misc. Building Improvements (Allowance)	Repurpose/Renovation	\$20,853,811	0	\$20,853,810.61
sub	total	\$35,609,461		\$35,609,461
Total Oxnard Campus		\$241,259,404		\$216,092,654

^{*}The total project cost is provided in 2022 Q2 cost dollars. This includes state supportable cost, soft cost, program management cost, and geographic adjustment.





Oxnard College
THANK YOU

